i'm a BREAD project

07/01/2023 - 07/31/2023

Monthly Maintenance Report

BREAD

At BREAD, we protect and maintain your website so that you and your business can win. As a business owner, you have too much on your plate to waste time concerned with whether-or-not your site is functioning properly. Time is precious and our maintenance can give you the peace of mind you need to focus on your business.

The following maintenance report contains the data from key categories relevant to website operation and performance. With your current PLUS Package subscription, we provide several services in order to maintain stability within your website performance. Within this report, you'll find simplified information about your website's updates, security, history, performance, and analytics that can help you discern where you are and drive your future growth.

OVERVIEW



Website: https://beholdthepossibility.com/ IP Address: 34.105.30.128

WordPress Version: 6.2.2



BACKUPS

Backups created: 90; Latest one on: 08/01/2023 10:46



UPTIME

Overall uptime: 99.867%



ANALYTICS

15.5% average increase in sessions in the previous period



SECURITY

Your website is safe



PERFORMANCE

PageSpeed score: 85; YSlow score: 80





Backups created: **31** 07/01/2023 to 07/31/2023

Total backups available: 90

LATEST BACKUPS





Backup size 403.8MB



WordPress version 6.2.2



Active Theme Creative Bread Studio



Active Plugins



Published posts

 \mathcal{O}

Approved comments





Up for: **3d 20h**

Overall Uptime: **99.867%**

OVERVIEW

last 24 hours

100%

last 7 days

99%

last 30 days

99%

UPTIME HISTORY (1/2)

Event	Date	Reason	Duration
UP	07/28/2023	-	3d 20h
DOWN	07/28/2023	Unable to connect to https://beholdthepossibility.com/	40m 22s
UP	07/28/2023	-	9m 16s
DOWN	07/28/2023	Read timeout- Response wasn't received within 30 seconds.	2m 11s
UP	07/26/2023	-	2d
DOWN	07/26/2023	Read timeout- Response wasn't received within 30 seconds.	2m 5s
UP	07/23/2023	-	3d
DOWN	07/23/2023	Unable to connect to https://beholdthepossibility.com/	2m 12s
UP	07/05/2023	-	17d 15h
DOWN	07/05/2023	Bad Gateway	2m 4s

UPTIME HISTORY (2/2)

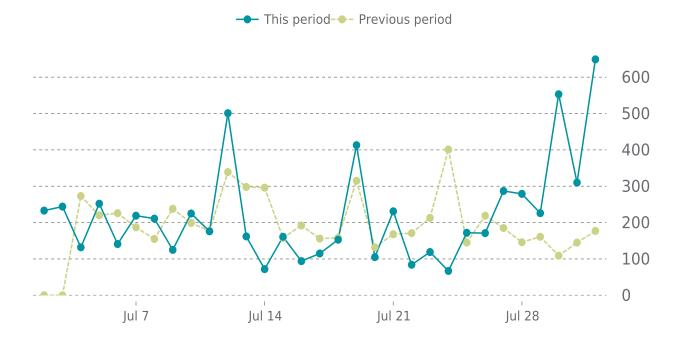
Event	Date	Reason	Duration
UP	07/04/2023	-	1d 2h
DOWN	07/04/2023	Read timeout- Response wasn't received within 30 seconds.	4m 10s

ANALYTICS



Traffic up by: **15.5%** 07/01/2023 to 07/31/2023

SESSIONS







MOST RECENT SCAN

07/31/2023

Status: Clean

Malware: Clean Web Trust: Clean Vulnerabilities: 0

SECURITY SCAN HISTORY

Date	Malware	Vulnerabilities	Web Trust
07/31/2023 5:30	Clean	Clean	Clean
07/24/2023 3:16	Clean	Clean	Clean
07/17/2023 7:32	Clean	Clean	Clean
07/10/2023 6:45	Clean	Clean	Clean
07/03/2023 7:46	Clean	Clean	Clean

OPERFORMANCE

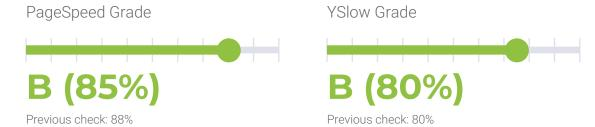


Total performance checks: 5

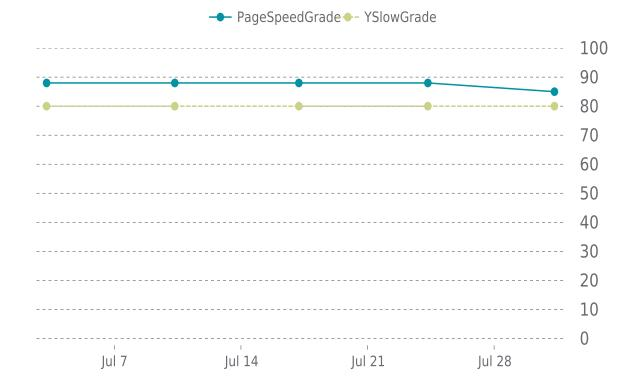
07/01/2023 to 07/31/2023

MOST RECENT SCAN

07/31/2023



PERFORMANCE OVERVIEW



PERFORMANCE HISTORY

Date	Load time	PageSpeed	YSlow
07/31/2023 08:01	2.03 s	B (85%)	B (80%)
07/24/2023 08:02	1.48 s	B (88%)	B (80%)
07/17/2023 04:51	2.75 s	B (88%)	B (80%)
07/10/2023 08:11	2.76 s	B (88%)	B (80%)
07/03/2023 06:04	1.70 s	B (88%)	B (80%)

BREAD

Our team is dedicated to providing you with comprehensive, constant web hosting support. If you have any questions or concerns about the information in this report, please reach out to BREAD; we exist to help you win!

Your BREAD Maintenance Team